

Hem Securities

Building your wealth through values

INVESTMENT BANKING | PRIVATE EQUITY | CORPORATE ADVISORY | BROKING | PMS | INVESTOR RELATIONS | VALUATION

ABOUT US

We Are leading IPO & MF distributors in the country.

Established in 1981, and completed strong robust 35 years in financial services. Experience of over 4 decades with the legacy and expertise in creating wealth For our customers

Complete Boutique Of Financial Services

Member Broker at all Leading Exchanges in India



HEM SECURITIES LTD.

Building Your Wealth Through Values

Providing
Corporate Advisory
to Large Indian
Corporates

We are trusted by more than 1 Lakh clients Presence in more than 200 business location Experience of
Handling more than
125 Valuation
Assignment over the
years

Award winning Investment Banker since 2014 To 2018

OUR JOURNEY

1996 1981 2000 2006 2014 2016 2018 2019 Awarded as Hem Securities Hem Group We acquired Procured the Awarded by **Hem Securities** Within a year best emerging Introduced started its license of Exchange as membership of Procures of being company of journey with NSE, Trading Category I top performing Corporate Licenses for incorporated, year by Advisory, M&A commencement Membership for Merchant Merchant Hem Securities **Providing** business and Private of proprietorship the Derivatives Banker. Bankers for Wealth Ltd acquired rankers, Also firm and we also Maximum IPO Equity membership of Management awarded by H.C Jain & co. acquired the filings in the Services BSE. SKOCH for membership of Year. Merchant CDSL. Banking

OUR MANAGEMENT BRAINS

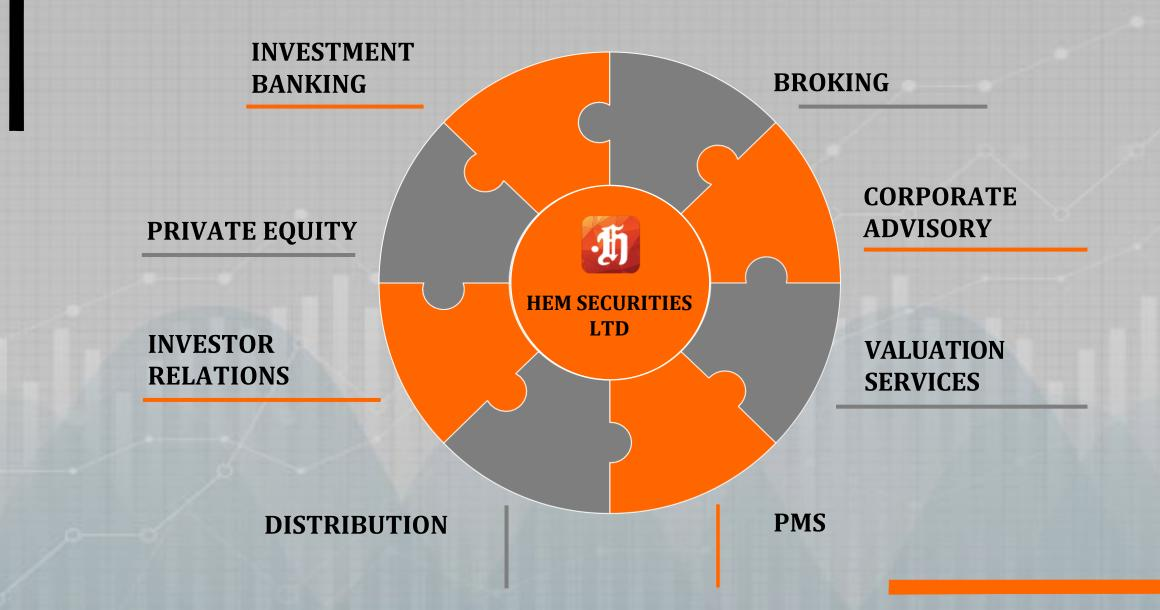
Mr. Hem Chand Jain Founder Chairman CA. Gaurav Jain Director CA, CS. Prateek Jain Director

4 DECADES OF EXPERIENCE

Established in 1981, we have seen all springs and summers of Indian Financial Market and completed strong robust 40 years in financial services.



OUR SERVICES







Hem Securities offers you "**Portfolio Management Services**" by further accentuating our mission building your wealth through values.

We are geared up with **growth oriented & well diversified investment strategies** for our investors to reap the benefits of one of the fastest growing emerging markets of the world. Our objective is to **maximize return** for our investors and simultaneously **minimize the risk of capital erosion**. Our Company selection is based on **extensive multiple screening models research tools and valuation matrix** by our **highly motivated team of professionals** having vast experience in financial markets.

Presenting you

DREAM

Dynamic Research & Emerging Asset Management Strategy

(A Multi-Cap Strategy)

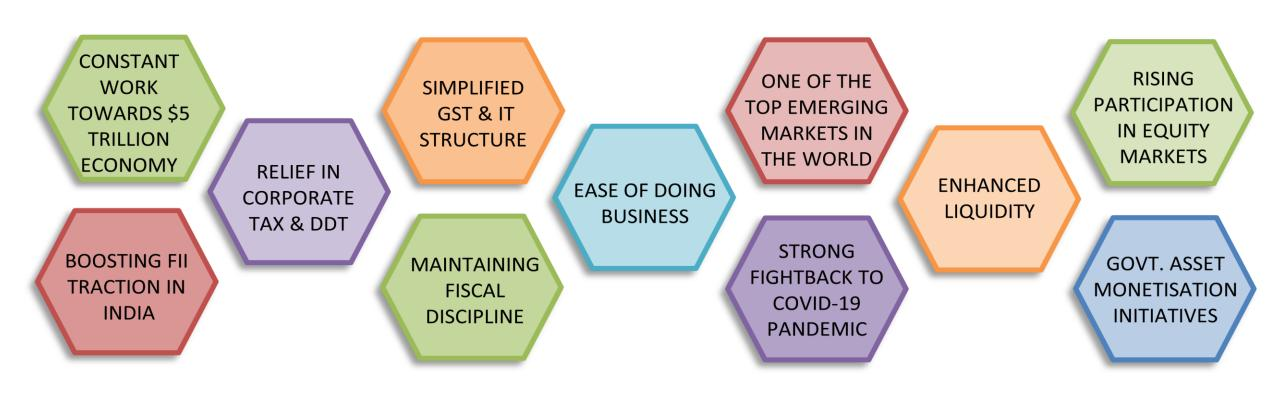




BROKING | INVESTMENT BANKING | RESEARCH | DISTRIBUTION | DEPOSITORY I PMS

DREAM -Dynamic Research & Emerging Asset Management Strategy (A Multi-Cap Strategy)

INDIA IN A SWEET SPOT





BROKING | INVESTMENT BANKING | RESEARCH | DISTRIBUTION | DEPOSITORY I PMS

DREAM -Dynamic Research & Emerging Asset Management Strategy (A Multi-Cap Strategy)

WHY MANAGED FUNDS?

- 1. Quality, not quantity Concentrated portfolio eliminate small holdings and ensure diversification.
- 2. **Ownership** Ownership of the stocks lies with the investor.
- 3. **Buy & Hold** low churn helps in avoiding early exit and allows investor to enjoy further rally.
- 4. **Freedom** No Compulsion to sell a Good performing stock.
- 5. Customization Portfolio could be maintained independently as per investor's specification

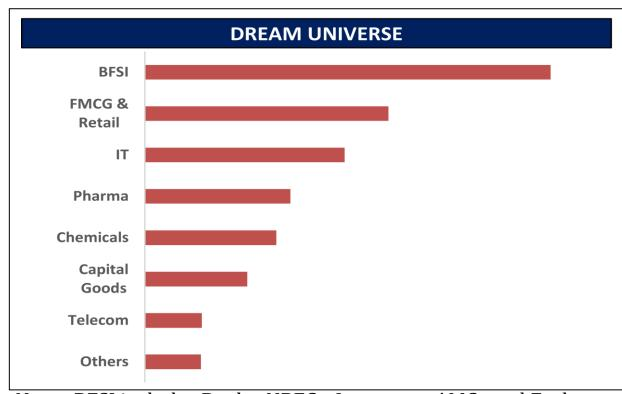




BROKING | INVESTMENT BANKING | RESEARCH | DISTRIBUTION | DEPOSITORY I PMS

DREAM -Dynamic Research & Emerging Asset Management Strategy (A Multi-Cap Strategy)

We mitigate risk through well diversified investment strategies by allocating our portfolio across different sectors.





STOCK SELECTION PROCESS

Note: BFSI includes Banks, NBFCs, Insurance, AMCs and Exchange





BROKING | INVESTMENT BANKING | RESEARCH | DISTRIBUTION | DEPOSITORY I PMS

DREAM -Dynamic Research & Emerging Asset Management Strategy (A Multi-Cap Strategy)

OUR STOCK SCREENING CONTINUES EVEN AFTER INVESTING...





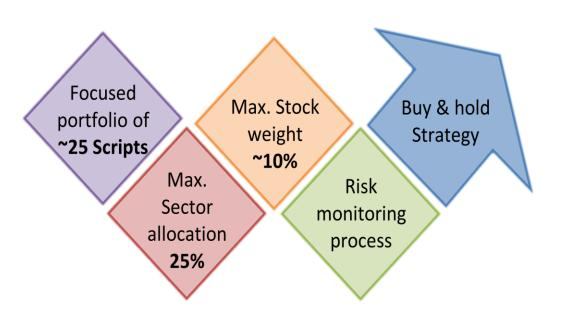


BROKING | INVESTMENT BANKING | RESEARCH | DISTRIBUTION | DEPOSITORY I PMS

DREAM -Dynamic Research & Emerging Asset Management Strategy (A Multi-Cap Strategy)

INVESTMENT STYLE

DREAM PHILOSOPHY



BALANCE BETWEEN GREED AND GAIN

Wealth Creation

- Long Term Horizon
- Fundamentally Strong Scripts
- Focus on Attractively Valued Stocks

Capital Protection

- Quick Response To Events
- Unbiased Decisions
- Hawk-Eye on Support Levels
- Focus on liquid stocks





BROKING | INVESTMENT BANKING | RESEARCH | DISTRIBUTION | DEPOSITORY I PMS

DREAM -Dynamic Research & Emerging Asset Management Strategy (A Multi-Cap Strategy)

COVID: An Opportunity in Disguise

• If not today then when?

Good Decision in bad times reaps the highest return, So, Its time to take advantage of this correction by investing in fundamentally strong companies.

Team of Experts

Our research Analyst looks at multiple dynamics of companies to recognize their real potential and resilience and ensure diversification of sectors.

Historically Bears are followed by stronger bull run

Year	Crashes	Fall	Returns Post Correction
1998	Asian Mkt Crisis	40%	115% up in next 1 yr
2001	Dot Com Crash	54%	138% up in next 2.5 yrs
2008	Financial Crisis	60%	157% up in next 1.5 yrs
2020	COVID-19	40%	94% up till Now

HEM RESEARCH

WE TELL YOU EXACTLY WHERE TO DIVE IN THE STOCK MARKETS

Dedicated Research Desk

Qualified Research Team with sound domain knowledge & wide experience

Research analysts help clients by providing right investment advice / strategy, thus laying the foundation of long term relationships.

HEM Research is widely published across Newspapers/Business Channels/ Online Websites such as CNBC TV 18, CNBC AWAAZ, www.moneycontrol.com, www.capitalmarket.com etc





BROKING | INVESTMENT BANKING | RESEARCH | DISTRIBUTION | DEPOSITORY I PMS

DREAM -Dynamic Research & Emerging Asset Management Strategy (A Multi-Cap Strategy)

SUCCESS of Our Recent Research!

STOCK PICKS WITH US SINCE OUR INCEPTION

Company Name	Returns Since 23 rd Mar'20 (%)	
Vaibhav Global Ltd.	356.8%	
Tata Consumer Products Ltd.	156.1%	
Axis Bank Ltd.	137.7%	
Bajaj Finance Ltd.	131.5%	
HCL Technologies Ltd.	130.1%	
ICICI Bank Ltd.	119.1%	

SOME OF OUR UNIQUE & UNCONVENTIONAL PICKS

Company Name Since our First Entry (%) Deepak Nitrite Ltd. 112.5% Over the past ~8 months Dixon Technologies (India) Ltd. 78% Over the past ~3.5 months Affle (India) Ltd. 75% Over the past ~5 months





BROKING | INVESTMENT BANKING | RESEARCH | DISTRIBUTION | DEPOSITORY I PMS

DREAM -Dynamic Research & Emerging Asset Management Strategy (A Multi-Cap Strategy)

LARGE PART OF OUR PORTFOLIO IS INVESTED IN BLUE CHIPS AND AMONG THEM SOME OF OUR BEST PICKS

1) HDFC BANK 9) Dabur India Ltd

2) Axis Bank 10) ITC Ltd

3) HDFC Life Insurance Co. Ltd 11) Larsen & Toubro Ltd

4) Laurus Labs Ltd 12) Ultratech Cement Ltd

5) Divis Laboratories 13) Maruti Suzuki India Ltd

6) HCL Technologies 14) Ceat Ltd

7) Infosys Ltd 15) Tata Power Company Ltd

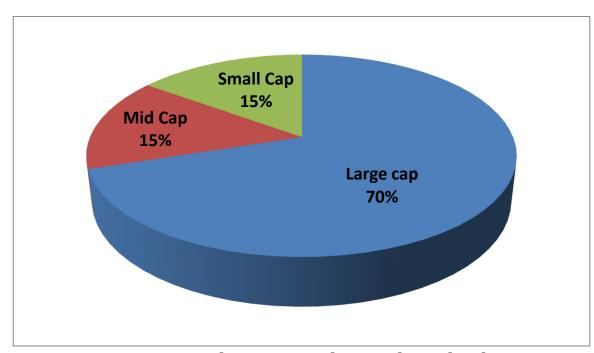
8) Coforge Ltd 16) Reliance Industries Ltd



BROKING | INVESTMENT BANKING | RESEARCH | DISTRIBUTION | DEPOSITORY I PMS

DREAM -Dynamic Research & Emerging Asset Management Strategy (A Multi-Cap Strategy)

MARKET CAP ALLOCATION



Note: Figures are indicative and actual might deviate

We invest the major portfolio in large cap companies. This keeps the portfolio strong in the long run but at the same time we also invest in small cap growth companies through deep dive analysis to build multifold wealth for a investors.



BROKING | INVESTMENT BANKING | RESEARCH | DISTRIBUTION | DEPOSITORY I PMS

DREAM -Dynamic Research & Emerging Asset Management Strategy (A Multi-Cap Strategy)

POWER OF COMPOUNDING

LONG TERM WEALTH CREATION

* Suppose today we invest Rs 10 cr, then power of compounding will work as follows:

Returns	10%	15%	20%	25%	35%
3 years	133.10	152.09	172.80	195.31	246.04
5 years	161.05	201.14	248.83	305.18	448.40
7 years	194.87	266.00	358.32	476.84	817.22
10	259.37	404.56	619.17		
years				931.32	2,010.66



BROKING | INVESTMENT BANKING | RESEARCH | DISTRIBUTION | DEPOSITORY I PMS

DREAM -Dynamic Research & Emerging Asset Management Strategy (A Multi-Cap Strategy)

TAX IMPLICATIONS

- For PMS portfolios the tax implications are the same as those for investors investing directly in the capital market.
- If stocks are held for more than a year, it results in long term capital gain (10%)
- If stocks are held for less than a year, it results in short term capital gain (15%)

At Hem Securities specifically, we mostly take a fundamental/long term view on a stock. Hence tax implications are moderate.





BROKING | INVESTMENT BANKING | RESEARCH | DISTRIBUTION | DEPOSITORY I PMS

DREAM -Dynamic Research & Emerging Asset Management Strategy (A Multi-Cap Strategy)

CLIENTS TESTIMONIALS

I am extremely delighted to have had an opportunity to be associated with HEM Securities. Their service is exemplary and their advice has been proved to very effective. With them overseeing my monetary goals, HEM's customized service has really helped me to concentrate on my professional commitments. I really appreciate their clear approach with regards to investing in the market while discouraging speculations which have proven to be beneficial in the long-run. Not compromising on their ethics when it comes to making a quick profit in the equity market is another feather on their cap.I am glad to have recommended HSL to my family & close acquaintances who are highly satisfied with the services.

-/ Mr.Sanjay Phophaliya (PMS Investor)

REACH US

Head & President Details

Mr. Mohit Nigam

Tel: +91 - 141 - 4051064 Mob.: +91 - 8130109831

Email: mohit.n@hemsecurities.com


Director Details

Mr . Prateek Jain

Tel: +91-141-4051099

Mob.: +91 - 9828444888

Email: prateek@hemsecurities.com



Jaipur Office

203, Jaipur Tower, M. I. Road, Jaipur, Tel: +91-141 – 4051000

Website:-www.hemsecurities.com

Mumbai Office

904, Naman Midtown, A wing, Senapati Bapat Marg, Elphinston Rd,. Lower Parel, Mumbai -400013 Tel: +91 - 22 - 49060000

<u>ib@hemsecurities.com</u>

